



When I get to the Broward Center, I will come from the parking garage across the street or I will be dropped off at the top of the hill at the Amaturo Theater.



Across the street parking garage

OR



Top of the hill: Amaturo Theater

If I am parking in the garage, I will make sure to pay for my parking by using the "ParkMobile" signs.







### If I am coming from the parking garage, then I will walk to the top of the hill towards Amaturo Theater.




#### Once I get to the top of the hill, I will walk to the box office.



**Box Office** 

There will be cars and people in line. It might get noisy too, but I will stay with my group and patiently wait for my turn to show the ticket.



Once I get to the box office, I and everyone in my group will show our tickets before going into the theater.



When I enter, I will go through the lobby. There I will see signs to the restroom, buy a snack, and walk around the lobby.



Restrooms




Buy a snack



Walk in the lobby

If I need help, I can ask an usher wearing a white shirt, red tie, and black pants. If I am lost, the usher can help me find my seat, restroom, or even my group.



The lobby has a lot of fun activities to see and explore before the show starts, but it may get too loud and crowded. I will stay close to my group.



**Crowded Lobby** 



Stay with my group

In the lobby, I may get to do arts and crafts, meet the actors, or touch the actor's costumes from the performance. I will wait patiently until it is my turn for the activity.



**Arts and crafts** 




**Meet the actors** 




Touch costumes from the show


An announcement will be made to go to my seat so I can enjoy the first half of the show.



### When I get into the theater, I will see a lot of seats and people. Each seat has a number that matches the number on the ticket.




My ticket has my and my group's seating numbers so we can sit together. I can show the usher my ticket so they can show me and my group to our seats.



If I use a wheelchair then I will be seated accordingly with my group.






#### When I get to my seat, I will wait patiently for the show to start.



Once the show is ready to begin, the lights will become dim. I will see enough light around the theater including the aisle seats.





Before the show starts, someone will come on stage and make an announcement.



I may meet some of the actors, who are pretending to be different characters in the show. What I will see on stage is not real; they are actors playing a part in a show. They may have masks, costumes, and toys, and they are trained to make the story look real.



The show is fun! I can laugh, dance, and clap during the show while staying in my seat.



I can take a break at any time if I tell my parents or group. Then they will take me to the ABA Centers of Florida Sensory Quiet Room.



I will follow the signs to the sensory quiet room. I can stay there until I am ready to go back to my seat and continue watching the show.





When the show gets too loud, I will use a pair of headphones that will make me feel more comfortable. I can also use a fidget toy while watching the show in my seat.








After the show ends, I will clap for the the actors to show that they did a good job.



When the show is over, there will be a lot of people leaving. I may have to wait for my turn to leave the theater to go to the lobby.



When I walk to the upper lobby, I will follow instructions to meet with the actors. I may have to wait in line before I can take a picture with my group.





# I can express "thank you" to the ushers and actors for making me and my group feel welcome.





# I had so much watching the show at the Broward Center! I can come back again for another show!





